

Front View

Rear View

CXP-C6440 CMOS 31 MP

Dual CXP-6

Imperx: C6440

The CXP-C6440 camera features the Sony Pregius IMX342 Global Shutter CMOS sensor with a native resolution of 6464 x 4860 in an APS-C optical format delivering up to 35.4 frames per second with a dual CXP-6 CoaXPress output. CMOS technology eliminates smear columns from areas of ultra-bright intensity and specular reflections in uncontrolled lighting applications. The Imperx Cheetah line provides excellent image quality with Imperx proprietary processing. In addition, Imperx puts you in control and gives you full access to raw data without corrections. Using the simple, intuitive GenlCam™ compliant user interface, you can quickly apply image corrections, if desired. The CXP-C6440's flexibility, image quality, and speed make it suitable for a broad range of diverse and demanding applications, but "one size doesn't fit all," and Imperx can help optimize the camera to your exact requirements.

Specifications

Feature	Description	Feature	Description
Output Interface	2-channel CXP-6 CoaXPress w/PoCXP	Strobe Output	2 strobes, programmable position and duration
Resolution	6464 (H) x 4860 (V)	Pulse Generator	Yes, programmable
Sensor	Sony Pregius IMX342 CMOS Color/Mono	Data Correction	2 LUTs pre-programmed with Gamma 0.45,
Sensor Format	22.3 mm (H) x 16.7 mm (V), 27.9 diagonal, APS-C optical format		2 LUTs pre-programmed with Negative LUT; Bad and Defective pixel correction (static), 8 Flat field correction tables
Pixel Size	3.45 microns square	Forced Air Cooling Control	On. Off. Auto
Shutter	Global shutter (GS)	Lens Mount	F-Mount (default)
Sensor Digitization	10, 12-bit	Canon EF-Mount	Optional, Active or Passive
Frame Rate	35.4 fps (8-bit), 30.0 fps (10-bit), 25.1 fps (12-bit)	Power	Power over CoaXPress or 6.5 V–33 V external
Dynamic Range	71 dB	1 OWCI	power supply (Optional)
Output Bit Depth	8, 10, 12-bit	Power Consumption	Typ. (Fan is On): 9.2 W (at 25 °C),
Analog/Digital Gain	Manual, Auto; 0 dB – 48 dB, 480 steps	•	Max. (Fan is Off): 9.9 W (at 25 °C)
Digital Gain	1x (0 dB) to 4x (12 dB) with a precision of	Size - Width/Height/Length	60 mm (W) x 60 mm (H) x 60.2 mm (L)
	0.001x	Weight	500 g
AEC/AGC	Off, Once, Auto	Vibration, Shock	20G (20 – 200 Hz XYZ) / 100G
Gamma Correction	0.00 to 4.00, with a step of 0.01	Environmental	-30 °C to +65 °C Operating (Fan is On),
Black Level Offset	Manual (0 – 255), Auto		-30 °C to +50 °C Operating (Fan is Off);
White Balance	Manual, Auto, Once, Off		-40 °C to +85 °C Storage
Shutter Speed	36 µs to 16.0 s	Humidity	10% to 90% non-condensing
Exposure Control	Off, Internal, External, Auto	MTBF	451,875 hours @ 50 °C (Fan is Off)
Regions of Interest (ROI)	1 ROI	Military Otan days	(Telcordia SR-332) MIL-STD-810G
Binning	1 x 2, 2 x 1, 2 x 2	Military Standard	
Sub-sampling	1 x 2, 2 x 1, 2 x 2	Regulatory	FCC Part 15 Class A, CE, RoHS UKCA
Trigger Inputs	External, Pulse generator, Software Link Trigger (Trigger over CXP)		
Trigger Options	Edge, Pulse width, Trigger filter, Trigger delay, Debounce		
Trigger Modes	Free run, Standard, Fast		
External Inputs/Outputs	2 IN (OPTO, LVTTL) / 2 OUT (OPTO, TTL)		



Imperx: C6440 Applications

The CXP-C6440 incorporates a number of unique features tailored to reduce system complexity, maximize interface bandwidth, and expand the usable operational range.

Aerospace

Satellites

Surveillance

Ball Grid Array

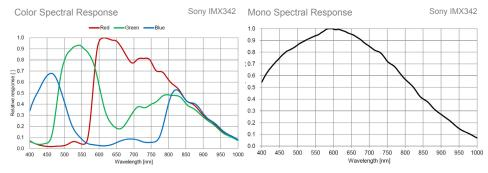
Printed Circuit Board Inspection

Motion Analysis

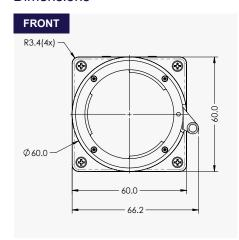
Broadcast Television

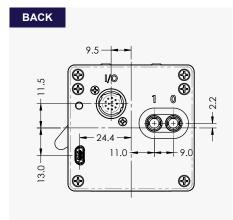
 Telepresence
 Unmanned Aerial Vehicles
 Machine Vision
 Intelligent Traffic Systems
 Aerial Imaging
 Open Road Tolling Systems • Situational Awareness

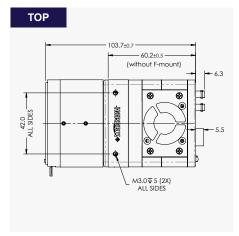
Absolute Quantum Efficiency



Dimensions







Ordering Information



3



CXP-connectors

75 Ohm jacks

Two micro-BNC (HD-BNC)

Gen<I>Cam Compliant Camera Configurator

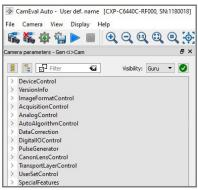


Image of the software interface is for illustrative purposes only. Camera configurator software is not available from Imperx, but

Industrial Cameras & Imaging Systems

IMPERX 6421 Congress Ave., Boca Raton, FL 33487, USA Tel: +1-561-989-0006. Email: sales@imperx.com

WWW IMPERX COM

Rev: cxp_c6440_r11_2023

Connector: Hirose HR 10A-10R-12PB(71)

Connectors

2

Power and I/O Interface

0 0

31127

(4 (5 (6)

Quality Management System ISO 9001:2015 Registered Environmental Management System ISO 14001:2015 Registered DDTC Registered (Directorate of Defense Trade Controls, US Department of State)

1. 12/24 VDC Return

OUT2 RTN (OPTO)

+12/24 VDC

Reserved

OUT1 RTN

4. Reserved

7. OUT1 (TTL)

8. IN1 (OPTO)

9. IN2 (LVTTL)

12. OUT2 (OPTO)

10. IN1 RTN

11. IN2 RTN

Technical data has been fully checked, but accuracy of printed matter is not guaranteed. Subject to change without notice. Copyright 2023.